



## UNIVERSITY OF CAMBRIDGE INTERNATIONAL EXAMINATIONS International General Certificate of Secondary Education

CANDIDATE NAME				
CENTRE NUMBER		CANDIDATE NUMBER		

**BIOLOGY** 

0610/33

Paper 3 Extended

May/June 2010

1 hour 15 minutes

Candidates answer on the Question Paper.

No Additional Materials are required.

## **READ THESE INSTRUCTIONS FIRST**

Write your Centre number, candidate number and name on all the work you hand in.

Write in dark blue or black pen.

You may use a pencil for any diagrams or graphs.

Do not use staples, paper clips, highlighters, glue or correction fluid.

DO NOT WRITE IN ANY BARCODES.

Answer all questions.

At the end of the examination, fasten all your work securely together.

The number of marks is given in brackets [ ] at the end of each question or part question.

For Exam	For Examiner's Use		
1			
2			
3			
4			
5			
6			
Total			

This document consists of 14 printed pages and 2 blank pages.



1	(a)	Define the terms sensitivity and involuntary action

For
Examiner's
Use

sensitivity		 	 	•••••
involuntary	action			
		 	 	[3]

Fig. 1.1 shows the reflex arc for the knee jerk reflex.

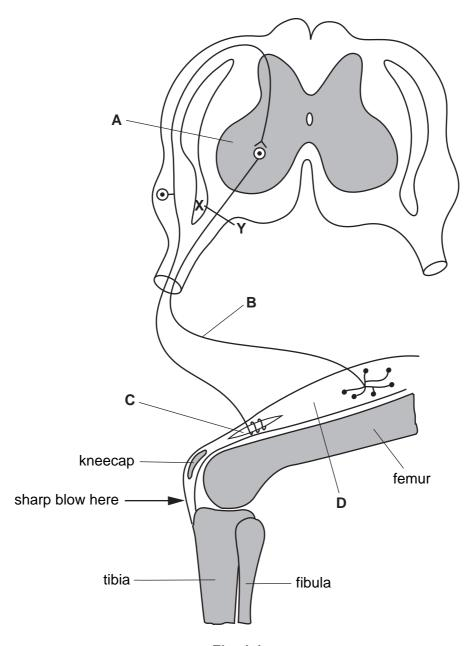


Fig. 1.1

(b)	(i)	Nam	ne parts <b>A</b> to <b>D</b> .
		A	
		В	
		С	
		D	[4]
	(ii)	Nerv	re cells use active transport to move ions across their cell membranes.
		Expl	ain what is meant by the term active transport.
			[2]
(c)	Exp		what would happen to the reflex shown in Fig. 1.1 if the nerve was cut across
		•••••	
			[3]

For Examiner's Use 4

(d) Fig. 1.2 shows the grasping reflex of a baby.



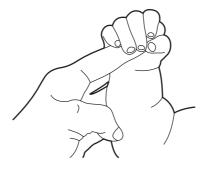


Fig. 1.2

[Total: 13]

**2** Fig. 2.1 shows the root systems of two species of desert plant, **A** and **B**.

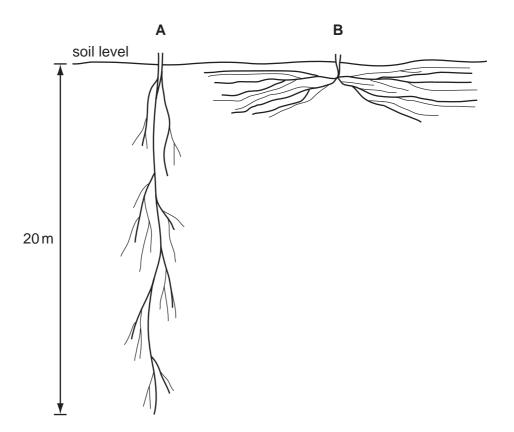


Fig. 2.1

For Examiner's Use

(a)	Describe the two root systems shown in Fig. 2.1 <b>and</b> explain how each is an adaptation for survival in a desert ecosystem.
	[4]
(b)	Describe <b>and</b> explain two ways in which the <b>leaves</b> of desert plants reduce water loss in transpiration.
	1.
	2.
	[4]
(c)	Xylem and phloem are transport tissues in plants. They transport substances from organs that are known as sources to organs known as sinks.

Complete the table to show:

- two substances being transported in each tissue
- an organ that is a source for substances being transported in each tissue
- an organ that is a sink for substances being transported in each tissue.

tissue	substances being transported	source of substances in the plant	sink for substances in the plant
xylem	2		
phloem	2		

[6]

[Total: 14]

3 The highest yields of potatoes are obtained in the USA. In Bangladesh they are very much lower. Scientists investigated the effects of improving soil fertility on the growth and yields of potatoes in Bangladesh.

For Examiner's Use

They carried out an investigation by dividing a field into four plots, **E** to **H**. The potatoes in each plot received different treatments:

- E no fertiliser or manure
- **F** manure only
- **G** chemical fertiliser only
- **H** manure and chemical fertiliser

The scientists measured different aspects of growth and final yield of the potato plants. Their results are shown in Table 3.1.

Table 3.1

plot	treatment	mean plant height at maturity / cm	mean fresh mass of potato tubers per plant / g	yield of potato tubers / tonnes per hectare
E	no fertiliser or manure	46.2	190.0	12.6
F	manure only	59.3	285.0	19.3
G	chemical fertiliser only	66.1	320.5	21.2
Н	manure and chemical fertiliser	71.5	365.0	24.3

<ul><li>(a) (i) The yield of potato tubers was greater in plot H than in plot E</li></ul>
---

Calculate the difference in yield as a percentage of the yield in plot **E**. Show your working.

	Answer =	%	[2]
(ii)	Suggest <b>and</b> explain the importance of increased plant height in the tubers.	productior	ı of
			[2]

	(iii)	Describe the effect of adding manure and chemical fertilisers on the yield of potato tubers.	For Examiner's Use
		[3]	
	(iv)	Manure and chemical fertilisers provide plants with nitrate ions.  Explain how extra nitrate ions in the soil may have increased the yield of the potatoes.	
		[2]	
	(v)	State why plot <b>E</b> was included in this investigation.	
		[1]	
(b)	Disc	cuss the advantages and disadvantages of adding chemical fertilisers to crops.	
		[5] [Total: 15]	
		110101: 161	

4 When bacteria are spread onto agar in a Petri dish they form colonies. Each colony forms from one bacterium. Fig. 4.1 shows an investigation into antibiotic resistance in a species of bacterium that causes disease.

For Examiner's Use

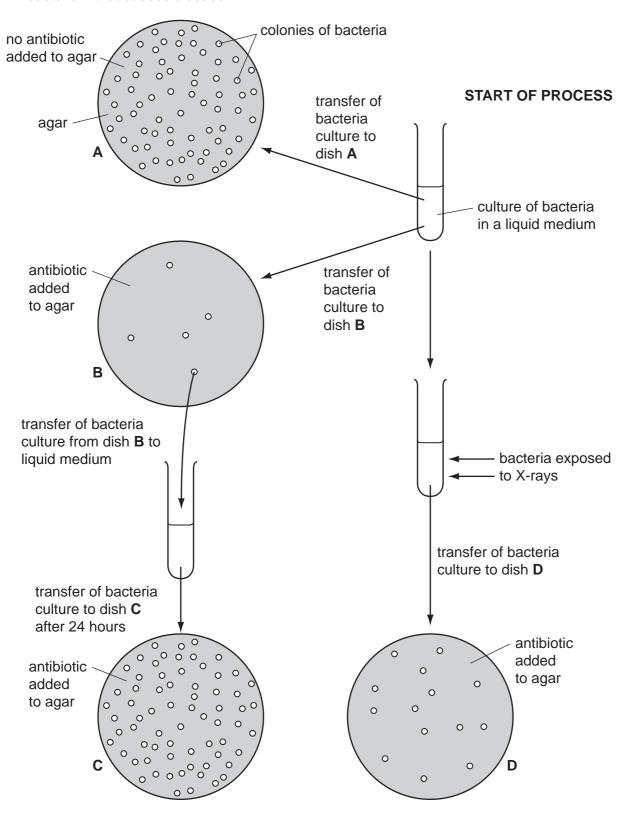
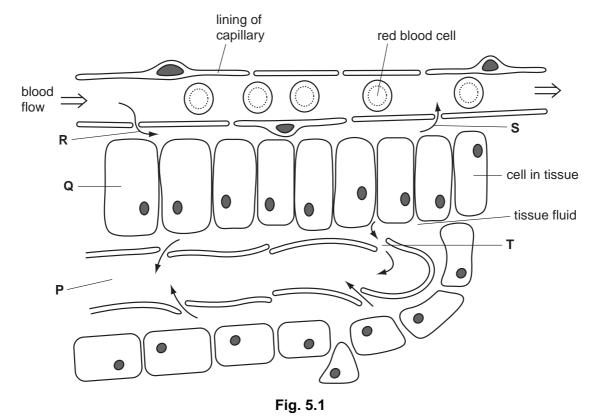


Fig. 4.1

(a)	Explain what is meant by the term antibiotic.	For Examiner's
	,	Use
	[2]	
(b)	Explain why	
	(i) only a few bacteria grew in dish <b>B</b> compared with dish <b>A</b> ,	
	[1]	
	(ii) more bacteria grew in C than in B.	
	[1]	
(c)	Fig. 4.1 shows the effect of an antibiotic on a species of disease-causing bacterium.	
	Suggest why antibiotics should not be used too often.	
	[2]	
(d)	Explain the possible effect of the X-rays on the bacteria.	
	[3]	

(e)	State two ways in which the <b>structure</b> of a bacterium differs from the <b>structure</b> of a virus.	For Examiner's Use
	1.	
	2. [2]	
(f)	Human Immunodeficiency Virus (HIV) infects cells of the immune system.	
	Describe the effects of HIV on the immune system.	
	[4]	
	[Total: 15]	

**5** Fig. 5.1 shows a capillary inside a tissue.

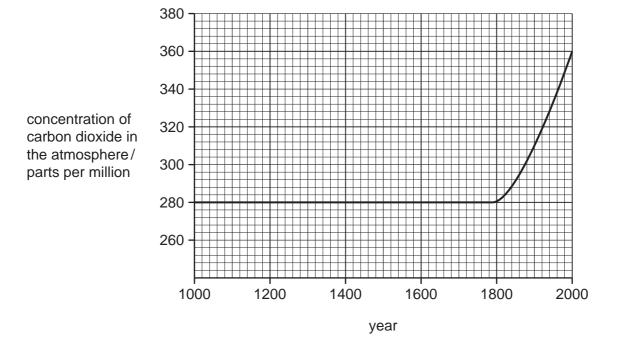


(a)	(i)	State how oxygen passes from the capillary into cell <b>Q and</b> describe the function of this gas in a cell.	For Examiner's Use
		[2]	
	(ii)	Name two substances required by cells, <b>other than oxygen</b> , that pass from the blood to the tissue fluid at ${\bf R}$ .	
		1.	
		2. [1]	
	(iii)	Name two substances ${f produced by cells}$ that pass from the tissue fluid to the blood at ${f S}$ .	
		1.	
		2. [1]	
(b)		h reference to Fig. 5.1, describe and explain <b>two</b> ways in which capillaries are apted to their function.	
	1.		
	2.		
		[4]	
(c)	Tiss	sue fluid drains into vessel <b>P</b> at <b>T</b> and eventually returns to the blood.	
,	(i)	Name the type of vessel labelled <b>P</b> .	
		[1]	
	(ii)	Explain how fluid passes along these vessels.	
		[1]	
		[Total: 10]	

**6** Carbon dioxide and methane are two important greenhouse gases. The effect of human activities in increasing the concentration of greenhouse gases, such as carbon dioxide and methane, is known as the enhanced greenhouse effect.

For Examiner's Use

Fig. 6.1 shows the concentrations of carbon dioxide and methane in the atmosphere over the past 1000 years.



2.00 1.75 1.50 concentration of methane in the 1.25 atmosphere/ parts per million 1.00 0.75 1000 1200 1400 1600 1800 2000 year

Fig. 6.1

For Examiner's Use

(a)	Using information in Fig. 6.1, describe the trend in the concentrations of carbon dioxide and methane over the past 1000 years.
	[3]
(b)	Suggest <b>and</b> explain reasons for the trend in the concentrations of carbon dioxide and methane that you described in <b>(a)</b> .
	[4]
	[4]
(c)	Explain how gases, such as those shown in Fig. 6.1, contribute to the greenhouse effect.
	[3]

© UCLES 2010 0610/33/M/J/10 **[Turn over** 

(d)	People are encouraged to recycle materials, such as paper and plastics.	For Examiner's
	Discuss the advantages of recycling materials, such as paper and plastics.	Use
	[3]	

[Total: 13]

15

## **BLANK PAGE**

16

## **BLANK PAGE**

Permission to reproduce items where third-party owned material protected by copyright is included has been sought and cleared where possible. Every reasonable effort has been made by the publisher (UCLES) to trace copyright holders, but if any items requiring clearance have unwittingly been included, the publisher will be pleased to make amends at the earliest possible opportunity.

University of Cambridge International Examinations is part of the Cambridge Assessment Group. Cambridge Assessment is the brand name of University of Cambridge Local Examinations Syndicate (UCLES), which is itself a department of the University of Cambridge.